

2019-2020 Graduate Report: Transfer & Job Placement

Table of Contents

	Page(s)
Graduate Profiles	1 - 3
Business and Professional Studies Division	4 - 42
Health Sciences Division	43 - 71
Liberal Arts Division	72 - 98
Science, Technology, Engineering, and Mathematics Division	99 – 123

Graduate Profile 2019-20

Health Sciences (HS) Interdisciplinary (IP) Liberal Arts (LA) Science, Technologies, Engineering & Math (STEM) Degrees or Certificates Awarded Associate in Applied Science (A.A.S.) Associate in Science (A.S.) Associate in Arts (A.A.) Associate in Arts (A.A.) Associate of Occupational Studies (A.O.S.) Demographics of graduates Female Male Male Associate in Arts (A.B.) Associate of Occupational Studies (A.O.S.) Associate of Occupational Studies (A.O	Total Number of Graduates	1,061		
Interdisciplinary (IP) 1 0.1% of Total Liberal Arts (LA) 417 39.3% of Total Science, Technologies, Engineering & Math (STEM) 120 11.3% of Total Degrees or Certificates Awarded 1,061 Associate in Applied Science (A.A.S.) 409 38.5% of Total Associate in Science (A.S.) 518 48.8% of Total Associate in Arts (A.A.) 42 4.0% of Total Associate of Occupational Studies (A.O.S.) 10 0.9% of Total Certificate 82 7.7% of Total Demographics of graduates 1,061 Female 651 61.4% of Total Male 410 38.6% of Total Average Age 25 years	Business & Professional Studies (BPS)	208	19.6%	of Total
Liberal Arts (LA) 417 39.3% of Total Science, Technologies, Engineering & Math (STEM) 120 11.3% of Total Degrees or Certificates Awarded 1,061 Associate in Applied Science (A.A.S.) 409 38.5% of Total Associate in Science (A.S.) 518 48.8% of Total Associate in Arts (A.A.) 42 4.0% of Total Associate of Occupational Studies (A.O.S.) 10 0.9% of Total Certificate 82 7.7% of Total Demographics of graduates 1,061 Female 651 61.4% of Total Male 410 38.6% of Total From Broome County 693 65.3% of Total Average Age 25 years	Health Sciences (HS)	315	29.7%	of Total
Science, Technologies, Engineering & Math (STEM) Degrees or Certificates Awarded Associate in Applied Science (A.A.S.) Associate in Science (A.S.) Associate in Arts (A.A.) Associate of Occupational Studies (A.O.S.) Certificate Demographics of graduates Female Male Male From Broome County Average Age 1,061 120 11.3% of Total 1,061 1,061	Interdisciplinary (IP)	1	0.1%	of Total
Degrees or Certificates Awarded Associate in Applied Science (A.A.S.) Associate in Science (A.S.) Associate in Arts (A.A.) Associate of Occupational Studies (A.O.S.) Certificate Demographics of graduates Female Male From Broome County Average Age 1,061	Liberal Arts (LA)	417	39.3%	of Total
Associate in Applied Science (A.A.S.) Associate in Science (A.S.) Associate in Arts (A.A.) Associate of Occupational Studies (A.O.S.) Certificate Demographics of graduates Female Male From Broome County Average Age Associate in Arts (A.A.) 409 38.5% of Total 409 38.5% of Total 409 38.5% of Total 410 610 410 410 410 410 410 410	Science, Technologies, Engineering & Math (STEM)	120	11.3%	of Total
Associate in Science (A.S.) Associate in Arts (A.A.) Associate of Occupational Studies (A.O.S.) Certificate Demographics of graduates Female Male From Broome County Average Age 518 48.8% of Total 42 4.0% of Total 7.7% of Total 10 10 10 10 10 10 10 10 10 1	Degrees or Certificates Awarded	1,061		
Associate in Arts (A.A.) Associate of Occupational Studies (A.O.S.) Certificate Demographics of graduates Female Male From Broome County Average Age 42 4.0% of Total 90 0.9% of Total 10 0.9% of Total 82 7.7% of Total 82 7.7% of Total 82 7.7% of Total 90 38.6% of Total 90 65.3% of Total	Associate in Applied Science (A.A.S.)	409	38.5%	of Total
Associate of Occupational Studies (A.O.S.) Certificate 10 0.9% of Total 82 7.7% of Total Pemographics of graduates Female Male From Broome County Average Age 10 0.9% of Total 1,061 1,061 410 38.6% of Total 693 65.3% of Total 25 years	Associate in Science (A.S.)	518	48.8%	of Total
Certificate827.7%of TotalDemographics of graduates1,061Female65161.4%of TotalMale41038.6%of TotalFrom Broome County69365.3%of TotalAverage Age25years	Associate in Arts (A.A.)	42	4.0%	of Total
Demographics of graduates1,061Female65161.4%of TotalMale41038.6%of TotalFrom Broome County69365.3%of TotalAverage Age25years	Associate of Occupational Studies (A.O.S.)	10	0.9%	of Total
Female65161.4%of TotalMale41038.6%of TotalFrom Broome County69365.3%of TotalAverage Age25years	Certificate	82	7.7%	of Total
Male41038.6%of TotalFrom Broome County69365.3%of TotalAverage Age25years	Demographics of graduates	1,061		
From Broome County 693 65.3% of Total Average Age 25 years	Female	651	61.4%	of Total
Average Age 25 years	Male	410	38.6%	of Total
,	From Broome County	693	65.3%	of Total
Average GPA 3.22	Average Age	25	years	
	Average GPA	3.22		

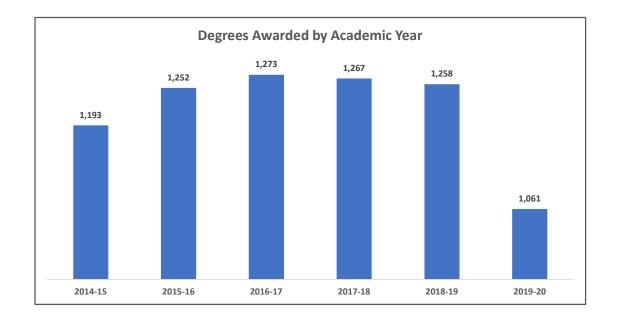
National Student Clearinghouse Student Transfer Data

Number transferred 333 31.4% of Total Graduates

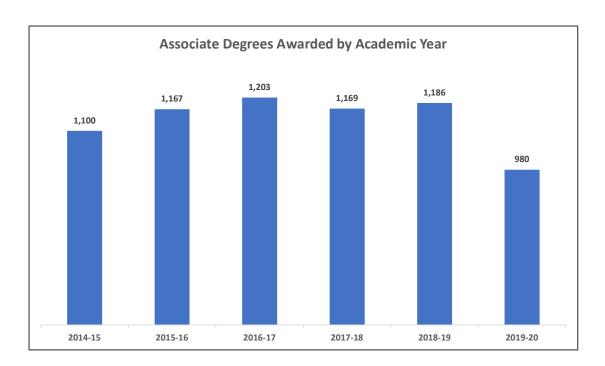
Graduate Survey Results

Graduates Responding	183	17.2%	of Total
Number employed	112	61.2%	of Total Respondents
Related to Major	69	61.6%	of Total Employed
Not Related to Major	43	38.4%	of Total Employed
Number unemployed	71	38.8%	of Total Respondents
Not seeking employment	25	13.7%	of Total Respondents
Seeking employment	42	23.0%	of Total Respondents
No response	4	2.2%	of Total Respondents

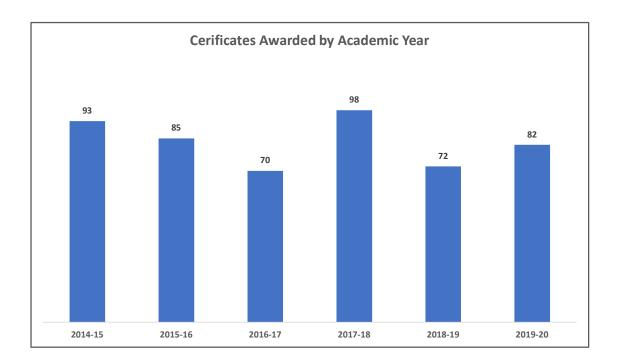
Total associate degrees and certificates awarded by academic year from 2014-15 to 2019-20



Total associate degrees awarded by academic year from 2014-15 to 2019-20



Total certificates awarded by academic year from 2014-15 to 2019-20



Business and Professional Studies Division

Total number of graduates	208	
Total number of graduates responding	42	20.2% of total grads
Number transferred	58	27.9% of total grads
Number employed	20	47.6% of respondents
Number related to major	11	55.0% of employed
Survey not returned	166	

Majors in Business & Professional Studies Division With Graduates

Bus: Admin: Internatl Business - AS Bus: Business Administration - AS Business Information Mangmt - AAS

Business: Accounting - AAS

Business: Market/Mgmt/Sales - AAS Criminal Justice: Corrections - AS Criminal Justice: Police - AAS

EMT: Paramedic - AAS
EMT: Paramedic - CERT
Event Management - AOS

Fire Protection Technology - AAS

Homeland Security - AS

Hotel/Restaurant Mgmt - AAS

Office Administration - AAS


Office Technologies - CERT

Paralegal - AAS Paralegal - CERT

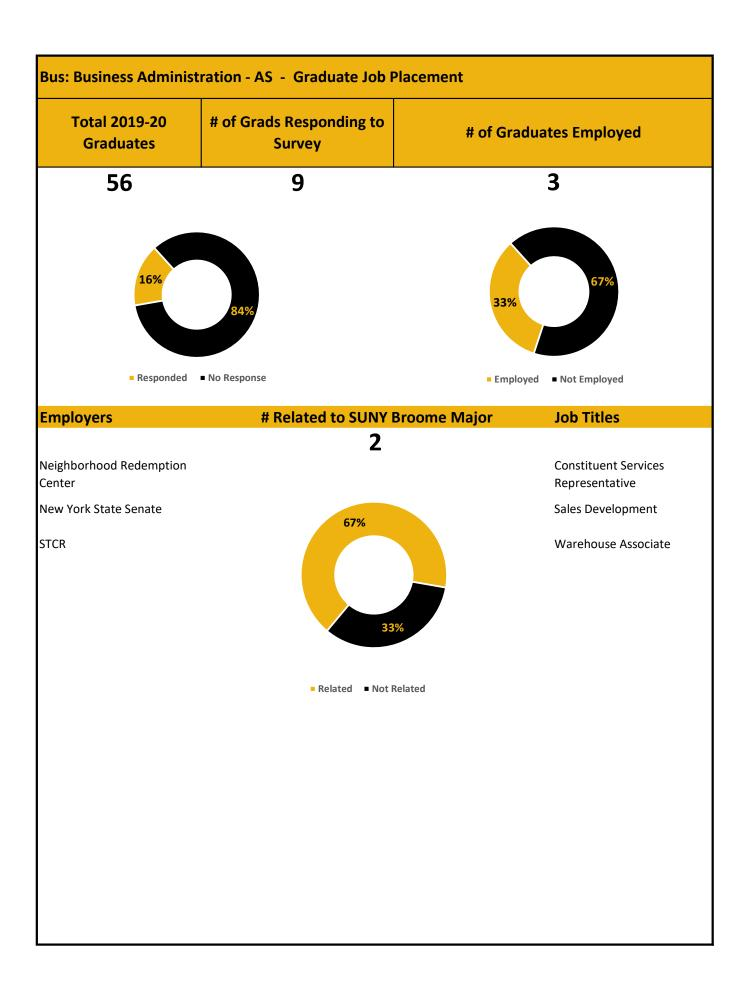
Restaurant Management - AAS

Sports Management - AS

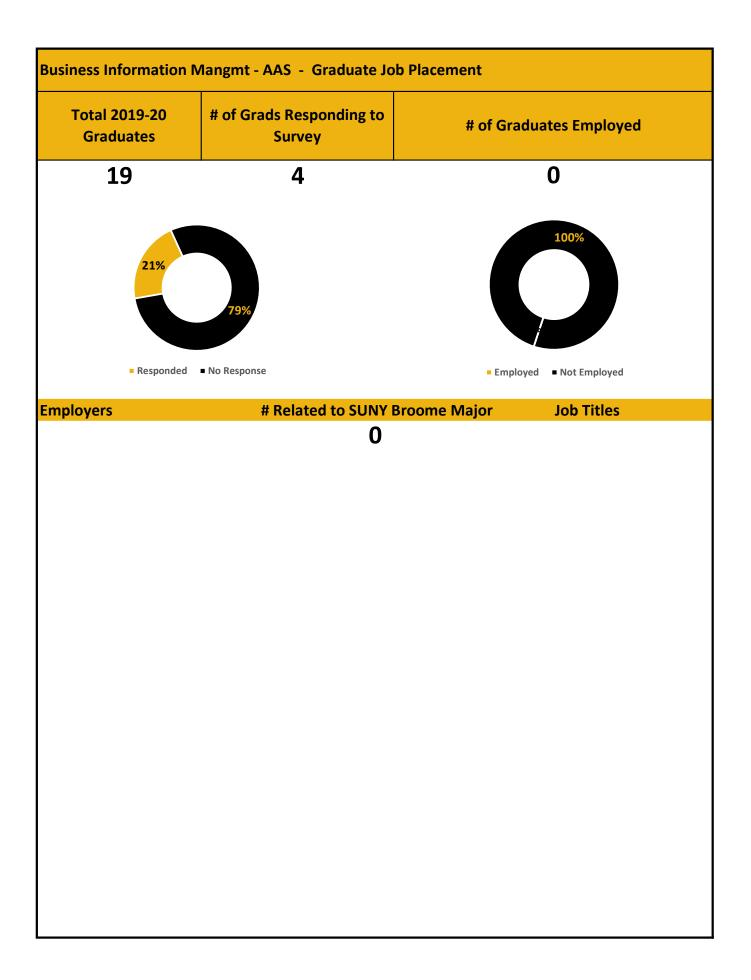
of Grad Transfers			
	# of Grads No Transfer	Transfer Schools	5
0	5		
# of Grad Transfers			



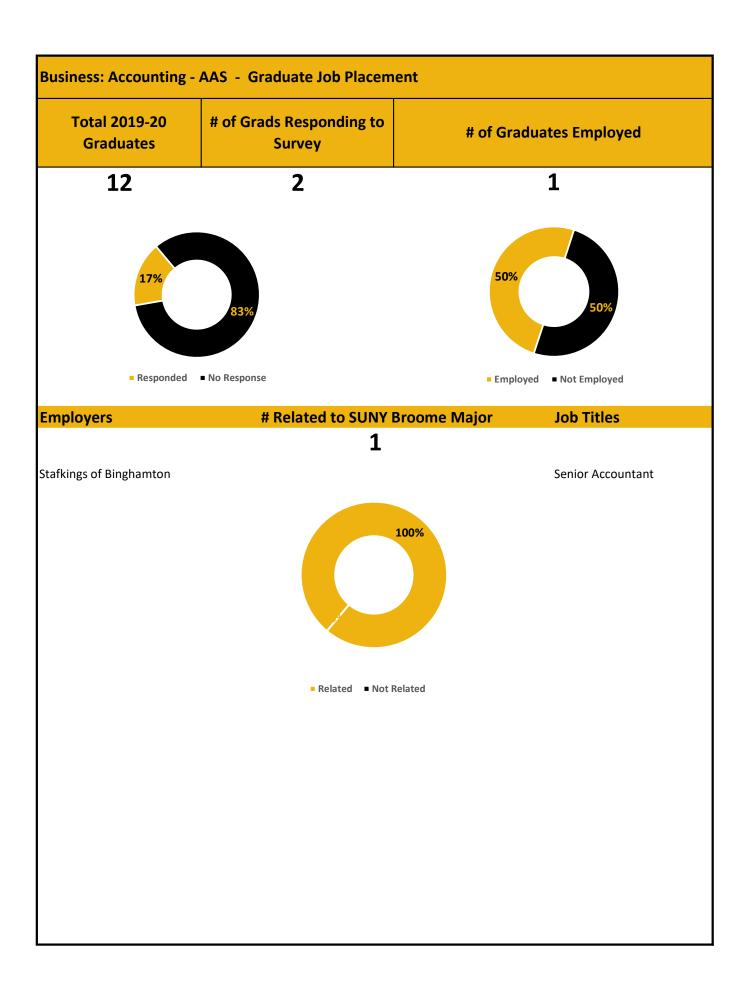
s: Business Administration - AS - Graduate Transfers			Total 2019-20 Graduates
of Grad Transfers	# of Grads No Transfer	Transfer Schools	56
27	29	CUNY BERNARD M. BARUCH OF EXCELSIOR COLLEGE SAINT JOSEPH'S COLLEGE OF ITS SUNY BINGHAMTON SUNY COLLEGE - CORTLAND SUNY EMPIRE STATE COLLEGE SUNY OSWEGO SUNY UNIVERSITY AT ALBANY SYRACUSE UNIVERSITY	∕/AINE
# of Grad Transfers •	# of Grads No Transfer		




usiness Information Mangmt - AAS - Graduate Transfers			Total 2019-20 Graduates
of Grad Transfers	# of Grads No Transfer	Transfer Schools	19
21%	79%	BELLEVUE UNIVERSITY LIBERTY UNIVERSITY SUNY BINGHAMTON UNIVERSITY OF CINCINNATI	
# of Grad Transfers •	# of Grads No Transfer		



usiness: Accounting - AAS - Graduate Transfers			Total 2019-20 Graduates
# of Grad Transfers	# of Grads No Transfer	Transfer Schools	12
3	9	STATE UNIVERSITY OF NEW Y SUNY BINGHAMTON	ORK NEW PALTZ
	75%		
25%			
■ # of Grad Transfers ■	# of Grads No Transfer		




usiness: Market/Mgmt/Sales - AAS - Graduate Transfers			Total 2019-2 Graduates	
of Grad Transfers	# of Grads No Transfer	Transfer Schools	12	
2	10	SUNY COLLEGE - BROCKPORT SUNY UNIVERSITY AT ALBANY		
■ # of Grad Transfers ■	# of Grads No Transfer			



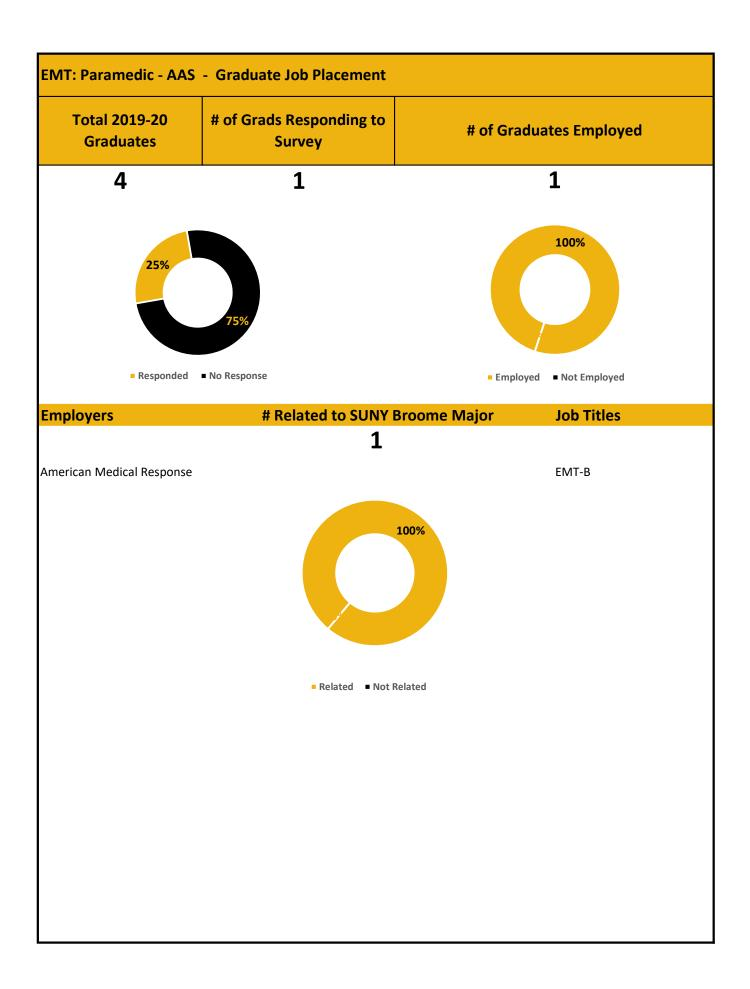
minal Justice: Corrections - AS - Graduate Transfers			Total 2019-20 Graduates
of Grad Transfers	# of Grads No Transfer	Transfer Schools	4
0	4		
100			
# of Grad Transfers •	# of Grads No Transfer		

otal 2019-20 Graduates	# of Grads Responding to Survey	# of Graduates Employed
4	0	0
	100%	
Responded	■ No Response	
yers	# Related to SUNY Broo O	me Major Job Titles
	•	

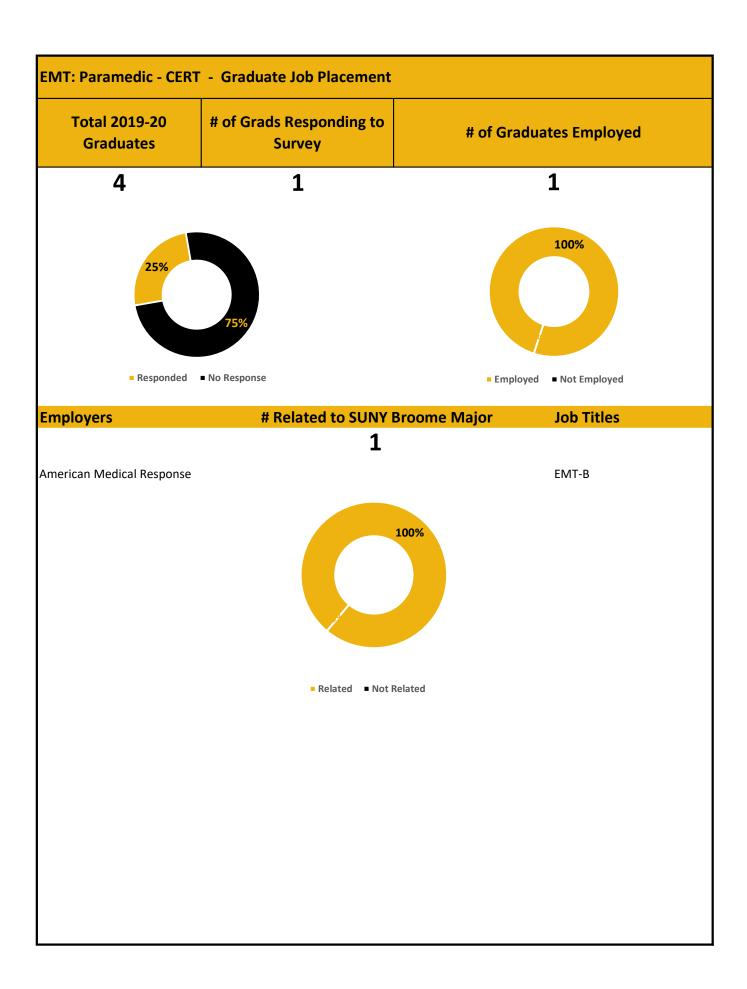
riminal Justice: Police - AAS - Graduate Transfers			Total 2019-20 Graduates	
of Grad Transfers	# of Grads No Transfer	Transfer Schools	30	
27%	73%	CUNY JOHN JAY COLLEGE OF EXCELSIOR COLLEGE FLORIDA GULF COAST UNIVE SUNY BINGHAMTON SUNY COLLEGE OF ENVIRONN SUNY COLLEGE OF TECHNOLO SUNY UNIVERSITY AT ALBANY	RSITY MENTAL DGY AT CANTON	
■ # of Grad Transfers ■	# of Grads No Transfer			



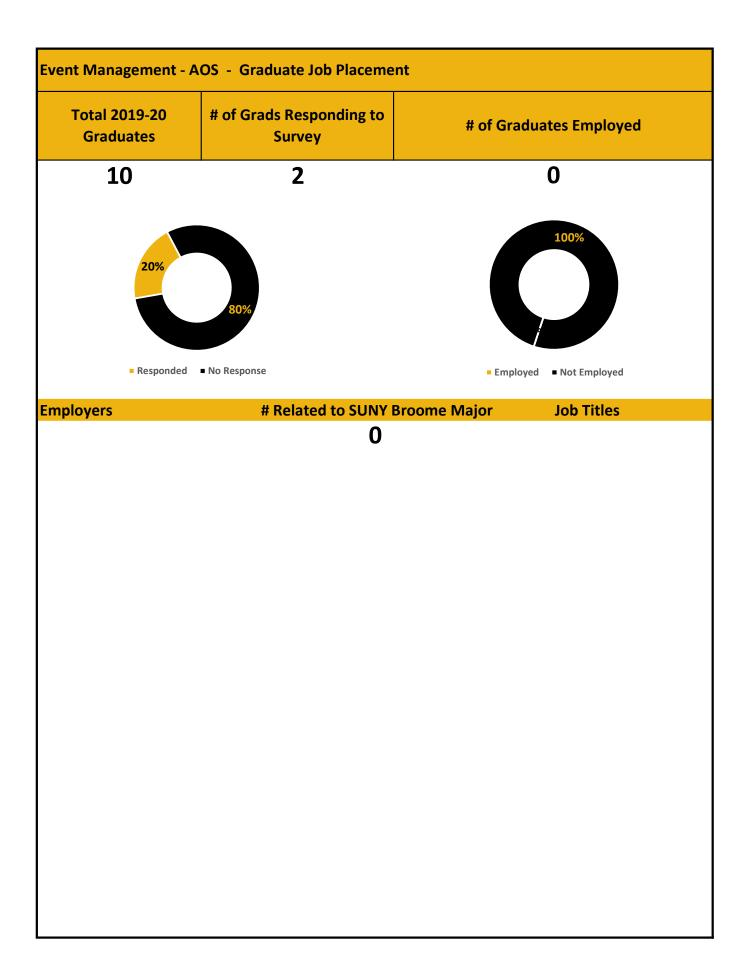
MT: Paramedic - AAS - Graduate Transfers			Total 2019-20 Graduates	
# of Grad Transfers	# of Grads No Transfer	Transfer Schools	4	
0	4			
# of Grad Transfers				



O O O From the first transfers of the first transfers of the first transfers of transfer of tr	4	Transfer Schools	4
100%			
	Grads No Transfer		



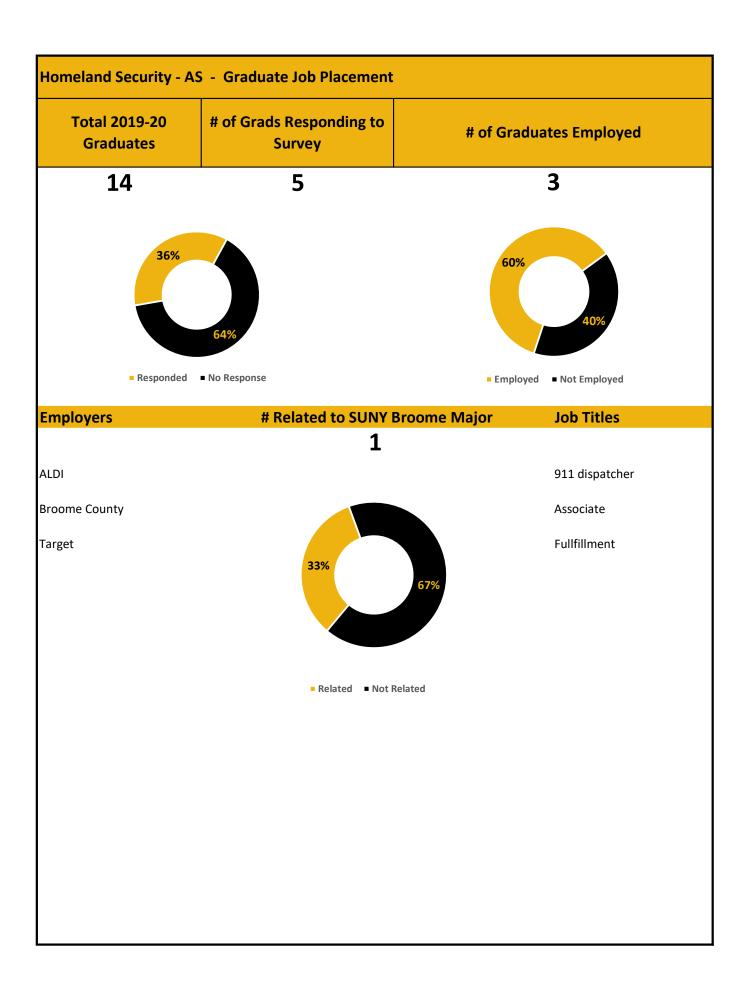
ent Management - AOS - Graduate Transfers			Total 2019-2 Graduates	
of Grad Transfers	# of Grads No Transfer	Transfer Schools	10	
1	9	ROCHESTER INSTITUTE OF TE	CHNOLOGY	
	00%			
10%				
# of Grad Transfers •	# of Grads No Transfer			



e Protection Technology - AAS - Graduate Transfers			Total 2019-20 Graduates
of Grad Transfers	# of Grads No Transfer	Transfer Schools	5
0	5		
# of Grad Transfers			

Fire Protection Technol	ire Protection Technology - AAS - Graduate Job Placement				
Total 2019-20 Graduates	# of Grads Responding to Survey	# of Graduates Employed			
5	0	0			
- Responded	100% No Response				
Employers	# Related to SUNY I	Broome Major Job Titles			
Linkioyeis	0	stoome major			

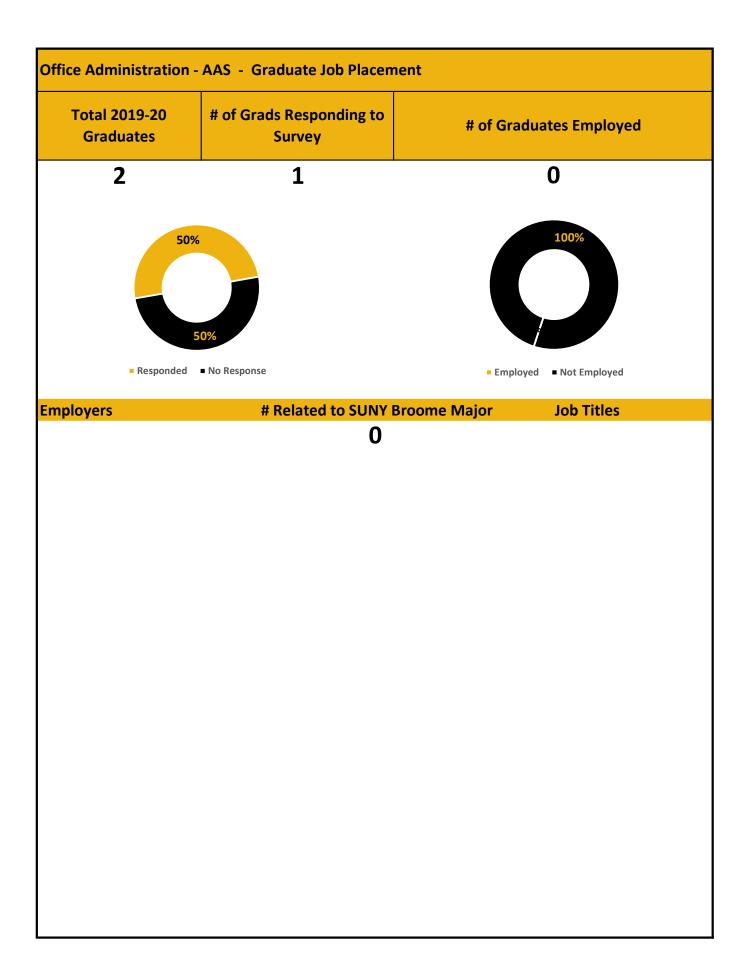
lomeland Security - AS - Graduate Transfers			Total 2019-20 Graduates
of Grad Transfers	# of Grads No Transfer	Transfer Schools	14
21%	79%	EXCELSIOR COLLEGE SUNY EMPIRE STATE COLLEGE SUNY UNIVERSITY AT ALBANY	
■ # of Grad Transfers ■	# of Grads No Transfer		



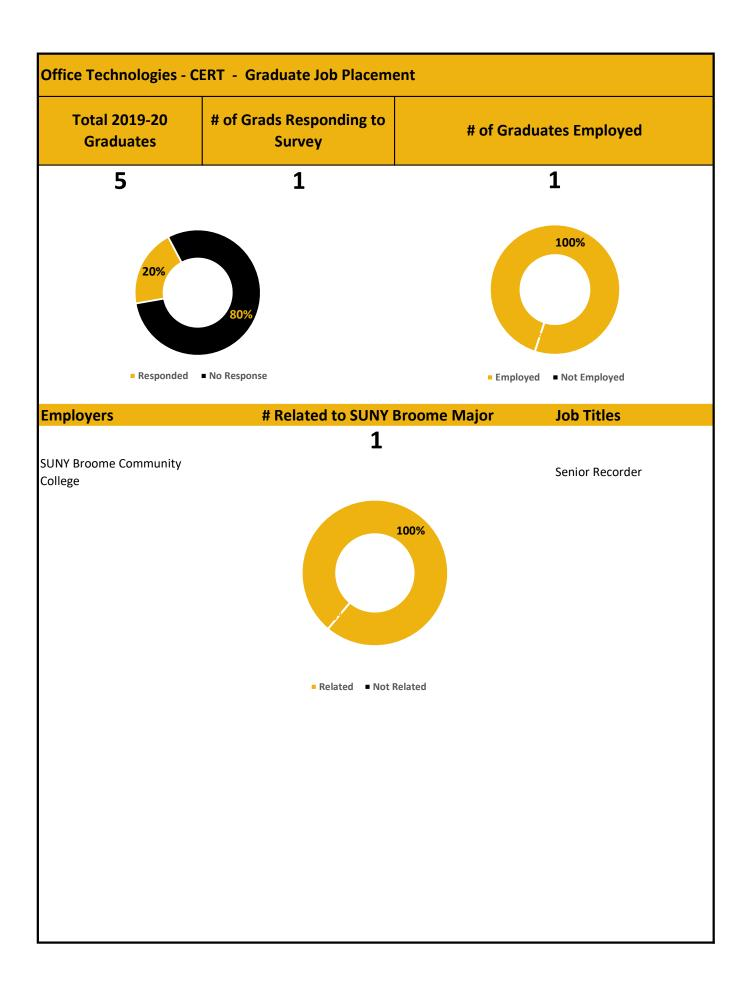
otel/Restaurant Mgmt - AAS - Graduate Transfers			Total 2019-20 Graduates
of Grad Transfers	# of Grads No Transfer	Transfer Schools	5
1	4	ROCHESTER INSTITUTE OF TE	CHNOLOGY
20%	80%		
# of Grad Transfers •	# of Grads No Transfer		

otal 2019-20 Graduates	# of Grads Responding to Survey	# of Graduates Employed
5	0	0
	100%	
■ Responded	■ No Response	
yers	# Related to SUNY Bro	ome Major Job Titles
	3	


of Grad Transfers 1	# of Grads No Transfer 1	Transfer Schools	2
1	1		
		SUNY COLLEGE OF TECHNOLO	DGY @ DELHI
50%	50%		
■ # of Grad Transfers ■ #	of Grads No Transfer		



fice Technologies - CERT - Graduate Transfers			Total 2019-20 Graduates
of Grad Transfers	# of Grads No Transfer	Transfer Schools	5
0	5		
# of Grad Transfers			



aralegal - AAS - Graduate Transfers			Total 2019-20 Graduates
of Grad Transfers	# of Grads No Transfer	Transfer Schools	7
1	6	SUNY BINGHAMTON	
	86%		
14%			
# of Grad Transfers	# of Grads No Transfer		



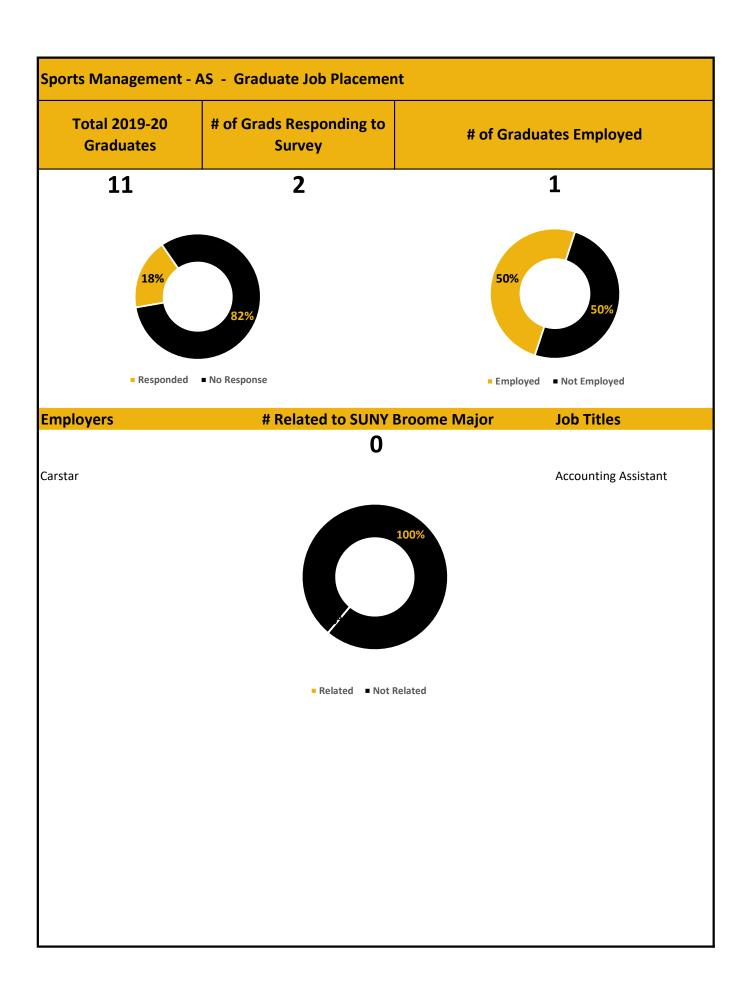
ralegal - CERT - Graduate Transfers			Total 2019-20 Graduates
of Grad Transfers	# of Grads No Transfer	Transfer Schools	2
0	2		
100	%		
# of Grad Transfers •	# of Grads No Transfer		

otal 2019-20 Graduates	# of Grads Responding to Survey	# of Graduates Employed
2	0	0
	100%	
Responded		
oyers	# Related to SUNY Broo	ome Major Job Titles
	· ·	

of Grad Transfers # of Gra	1	Transfer Schools	1
100%			

Restaurant Manageme	estaurant Management - AAS - Graduate Job Placement			
Total 2019-20 Graduates	# of Grads Responding to Survey	# of Graduates Employed		
1	0	0		
- Responded	100% No Response			
Employers	# Related to SUNY I	Broome Major Job Titles		
	0			

oorts Management - AS - Graduate Transfers			Total 2019-20 Graduates
of Grad Transfers	# of Grads No Transfer	Transfer Schools	11
7	36%	SUNY BINGHAMTON SUNY COLLEGE - CORTLAND SUNY COLLEGE ONEONTA SUNY ERIE COMMUNITY COL SUNY OSWEGO	LEGE
■ # of Grad Transfers ■	# of Grads No Transfer		



Health Sciences Division

Total number of graduates	315	
Total number of graduates responding	58	18.4% of total grads
Number transferred	44	14.0% of total grads
Number employed	46	79.3% of respondents
Number related to major	37	80.4% of employed
Survey not returned	257	

Majors in Health Sciences Division

Clinical Laboratory Technician - AAS

Dental Hygiene - AAS

Health Info Tech/Med Records - AAS

Health Studies - AAS

Health Studies - AS

Histological Technician - AAS

Histological Technician - CERT

Medical Administrative Skills - CERT

Medical Assistant - AAS

Nursing - AAS

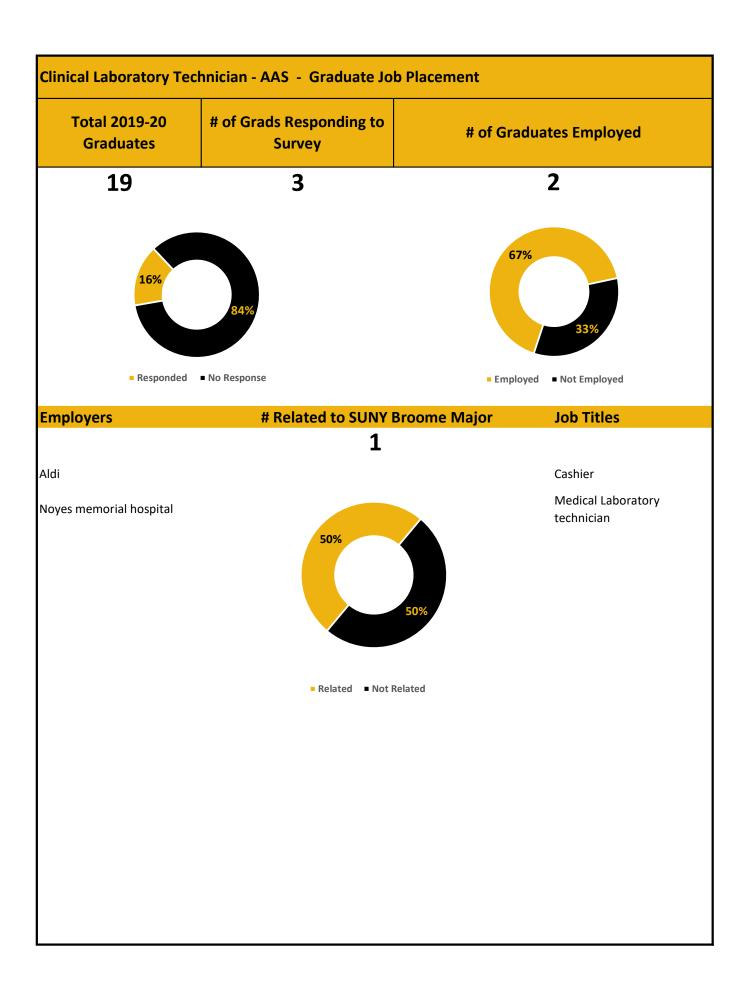
Nursing - Evening Weekender - AAS

Phlebotomy - CERT


Physical Therapist Assistant - AAS

Radiologic Technology - AAS

nical Laboratory Technician - AAS - Graduate Transfers			Total 2019-20 Graduates	
of Grad Transfers	# of Grads No Transfer	Transfer Schools	19	
2	17	UNIVERSITY OF CINCINNATI UNIVERSITY OF KENTUCKY		
# of Grad Transfers	# of Grads No Transfer			



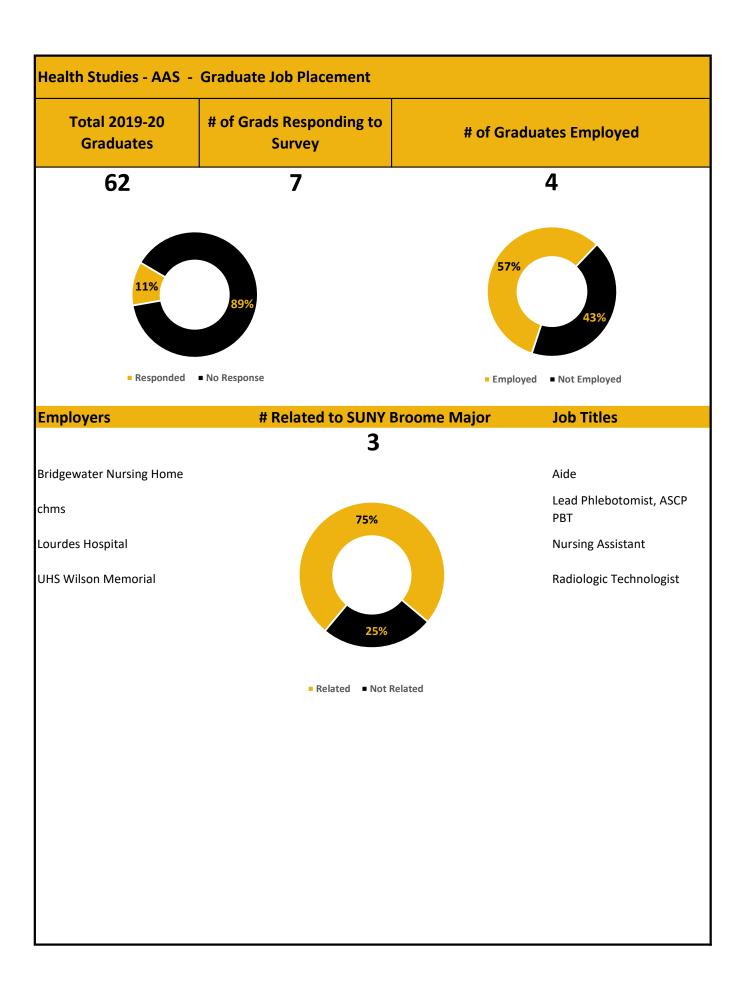
ental Hygiene - AAS - Graduate Transfers			Total 2019-20 Graduates
of Grad Transfers	# of Grads No Transfer	Transfer Schools	29
2	27	SUNY FARMINGDALE	
	# of Grads No Transfer		




alth Info Tech/Med Records - AAS - Graduate Transfers			Total 2019-20 Graduates
of Grad Transfers	# of Grads No Transfer Transfer Schools		8
0	8		
# of Grad Transfers			

ealth Info Tech/Med Records - AAS - Graduate Job Placement			
Total 2019-20 Graduates	# of Grads Responding to Survey	# of Graduates Employed	
8	0	0	
	100%		
	■ No Response	nagana Majan Jah Tislaa	
nployers	# Related to SUNY B	roome Major Job Titles	

Health Studies - AAS - Graduate Transfers			Total 2019-20 Graduates
# of Grad Transfers	# of Grads No Transfer	Transfer Schools	62
9 # of Grad Transfers	# of Grads No Transfer	EXCELSIOR COLLEGE MANSFIELD UNIVERSITY POMEROY COLLEGE OF NURS SUNY BINGHAMTON SUNY COLLEGE - BROCKPORT SUNY UNIVERSITY AT ALBANY SUNY UNIVERSITY AT BUFFAL SUNY UPSTATE MEDICAL UNI	(.0



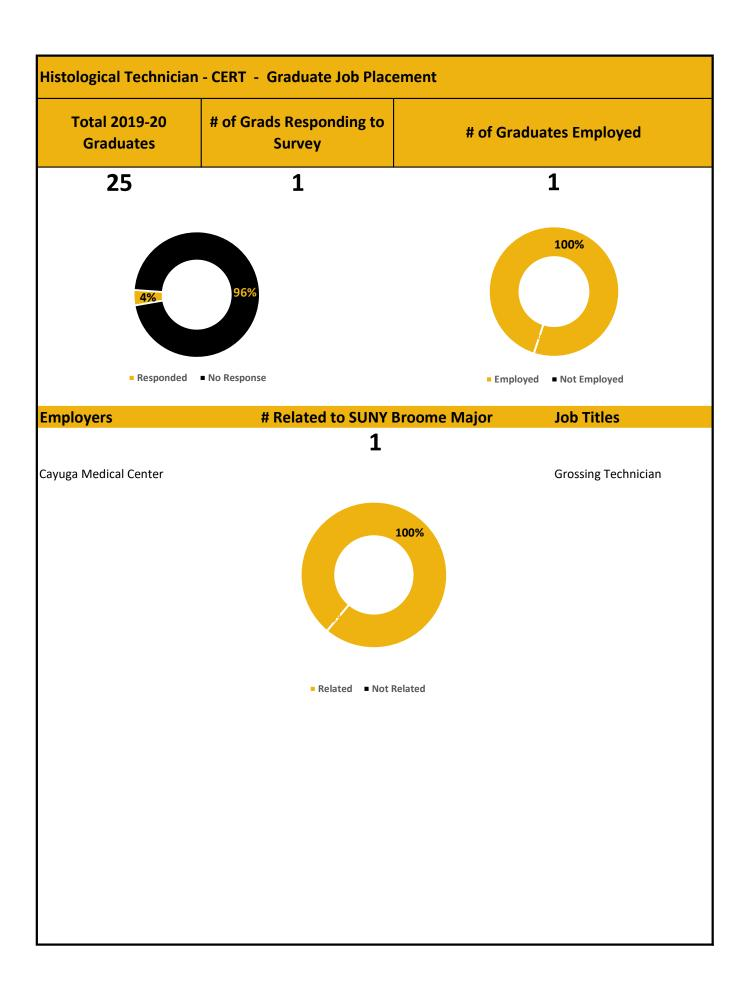
lealth Studies - AS - Graduate Transfers		Total 2019-20 Graduates	
of Grad Transfers	# of Grads No Transfer	Transfer Schools	53
40% # of Grad Transfers	# of Grads No Transfer	AMERICAN PUBLIC UNIVERSITY CAPELLA UNIVERSITY MANSFIELD UNIVERSITY SUNY BINGHAMTON SUNY COLLEGE - BROCKPORT SUNY COLLEGE - CORTLAND SUNY EMPIRE STATE COLLEG SUNY ERIE COMMUNITY COL SUNY OSWEGO SUNY STONY BROOK UNIVER SUNY UNIVERSITY AT ALBANY SUNY UPSTATE MEDICAL UNI UTICA COLLEGE	E LEGE SITY (



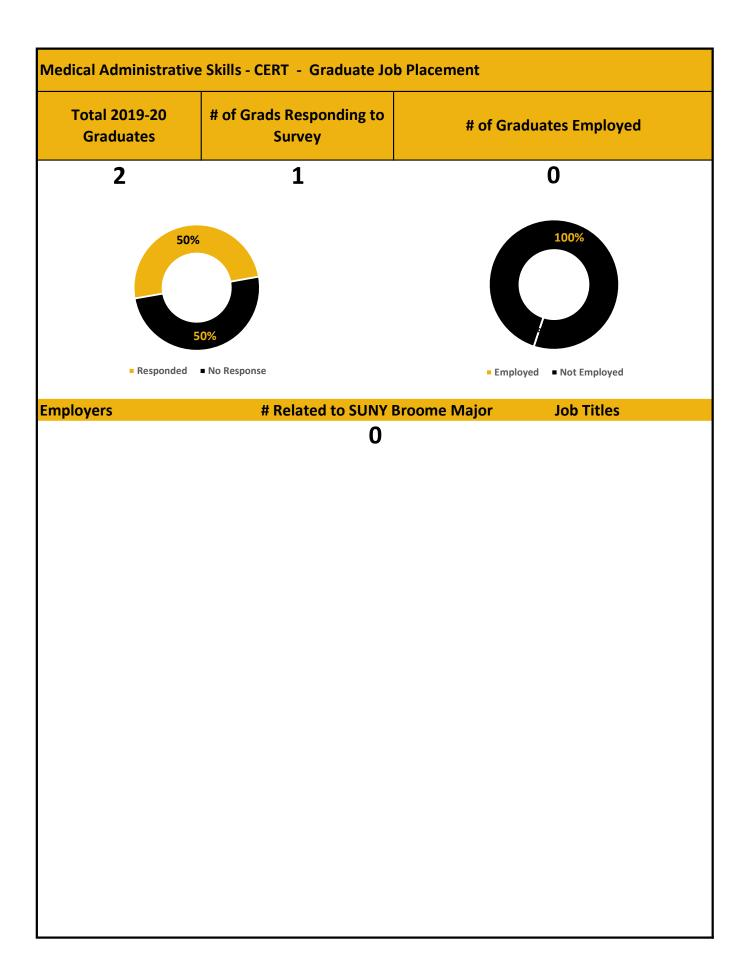
stological Technician - AAS - Graduate Transfers			Total 2019-20 Graduates
of Grad Transfers	# of Grads No Transfer	Transfer Schools	1
0	1		
# of Grad Transfers			

otal 2019-20 Graduates	# of Grads Responding to Survey	# of Graduates Employed
1	0	0
	100%	
Responded	■ No Response	
yers	# Related to SUNY Broo	ome Major Job Titles
	_	

stological Technician - CERT - Graduate Transfers			Total 2019-20 Graduates
of Grad Transfers	# of Grads No Transfer	Transfer Schools	25
0	25		
# of Grad Transfers			



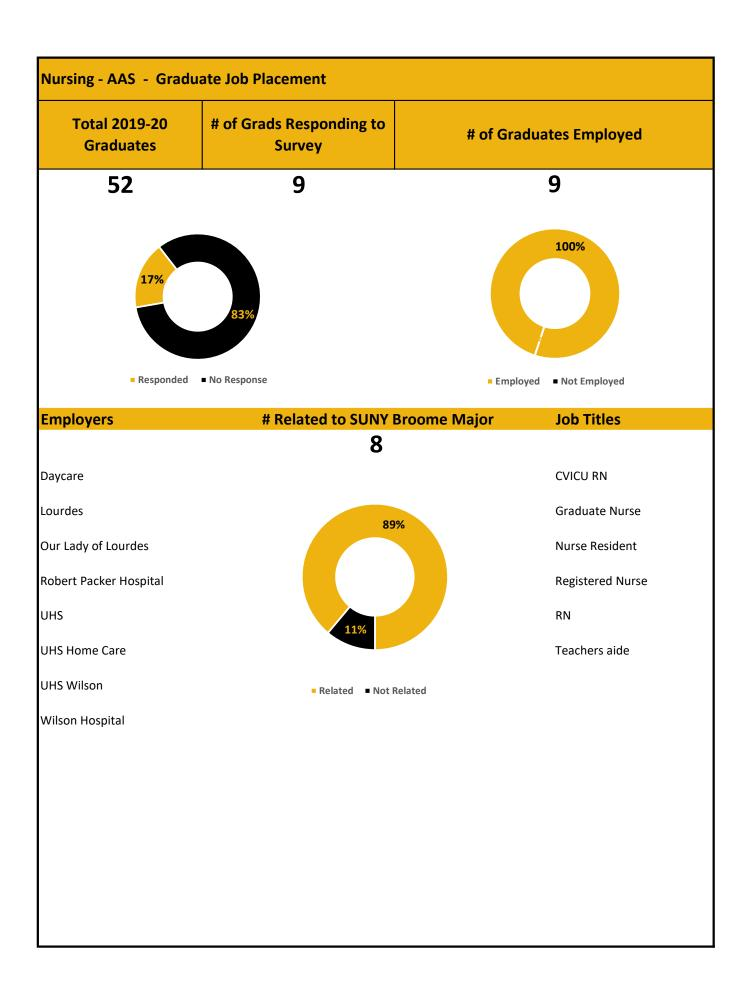
dical Administrative Skills - CERT - Graduate Transfers			Total 2019-20 Graduates
of Grad Transfers	# of Grads No Transfer Transfer Schools		2
0	2		
# of Grad Transfers			



Medical Assistant - AAS - Graduate Transfers			Total 2019-20 Graduates
# of Grad Transfers	# of Grads No Transfer	Transfer Schools	10
1	9	POMEROY COLLEGE OF NURS	SING AT CROUSE HOSPITA
9	00%		
10%			
# of Grad Transfers •	# of Grads No Transfer		

Total 2019-20 Graduates # of Grads Responding to Survey # of Graduates Employed 10 1 0 Responded No Response # Related to SUNY Broome Major Job Titles O	Medical Assistant - AAS	6 - Graduate Job Placement	
10% 10% 10% 10% ■ Responded ■ No Response ■ Employed ■ Not Employed Employers # Related to SUNY Broome Major Job Titles			# of Graduates Employed
■ Responded ■ No Response ■ Employed ■ Not Employed Employers # Related to SUNY Broome Major Job Titles	10	1	0
	Employers	# Related to SUNY	Broome Major Job Titles
		0	

Nursing - AAS - Graduate Transfers			Total 2019-20 Graduates
of Grad Transfers	# of Grads No Transfer	Transfer Schools	52
5 # of Grad Transfers	47 # of Grads No Transfer	CHAMBERLAIN UNIVERSITY SUNY COLLEGE OF TECHNOLO SUNY UPSTATE MEDICAL UNI	



Nursing - Evening Week	kender - AAS - Graduate Tra	ansfers	Total 2019-20 Graduates
# of Grad Transfers	# of Grads No Transfer	Transfer Schools	1
0	1		
100	%		

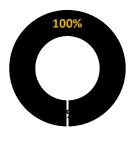


■ # of Grad Transfers ■ # of Grads No Transfer

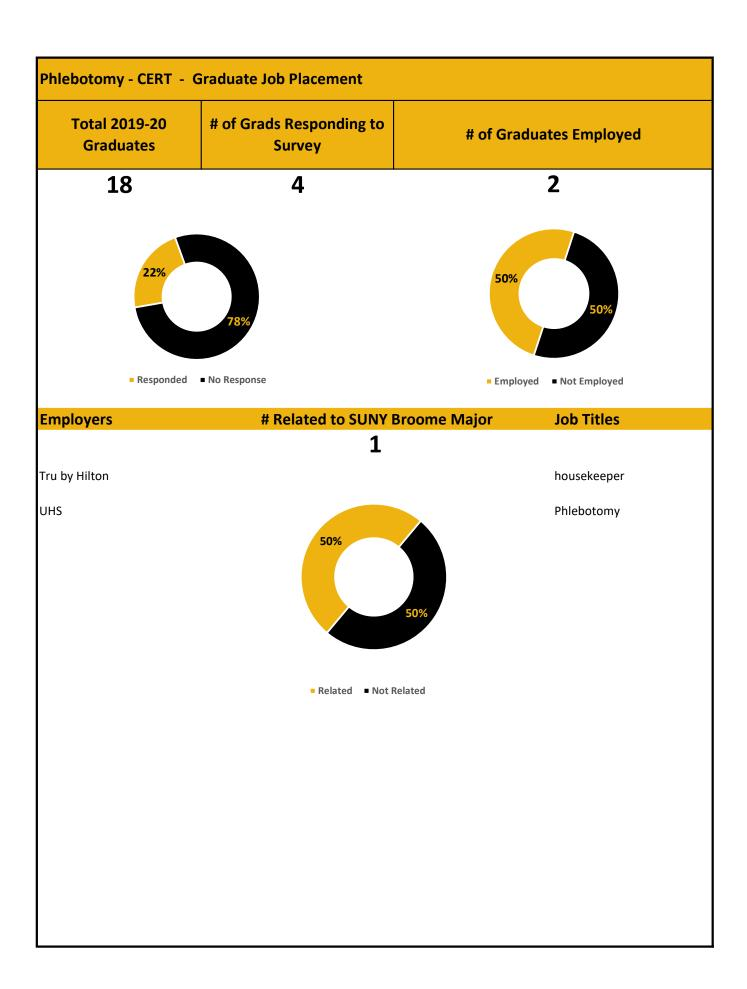
otal 2019-20 Graduates	# of Grads Responding to Survey	# of Graduates Employed
1	0	0
	100%	
Responded	■ No Response	
oyers	# Related to SUNY Broom	me Major Job Titles
	0	

Phlebotomy - CERT - G	Graduate Transfers		Total 2019-20 Graduates
# of Grad Transfers	# of Grads No Transfer	Transfer Schools	18
	4.5		


0 18



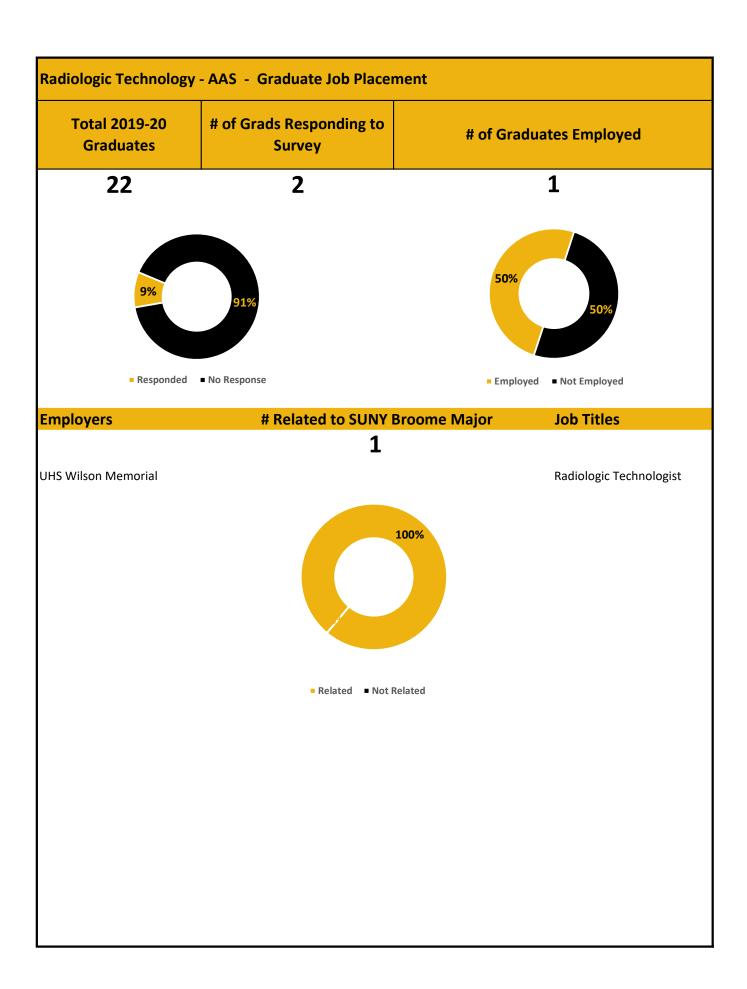
■ # of Grad Transfers ■ # of Grads No Transfer



ysical Therapist Assistant - AAS - Graduate Transfers			Total 2019-20 Graduates	
of Grad Transfers	# of Grads No Transfer	Transfer Schools	13	
1	12	SUNY COLLEGE - GENESEO		
# of Grad Transfers	# of Grads No Transfer			



adiologic Technology - AAS - Graduate Transfers			Total 2019-20 Graduates
of Grad Transfers	# of Grads No Transfer	Transfer Schools	22
3	19	SUNY UPSTATE MEDICAL UNIVERSITY	
14% # of Grad Transfers	# of Grads No Transfer		



Liberal Arts Division

Total number of graduates	417	
Total number of graduates responding	62	14.9% of total grads
Number transferred	178	42.7% of total grads
Number employed	31	50.0% of respondents
Number related to major	11	35.5% of employed
Survey not returned	355	

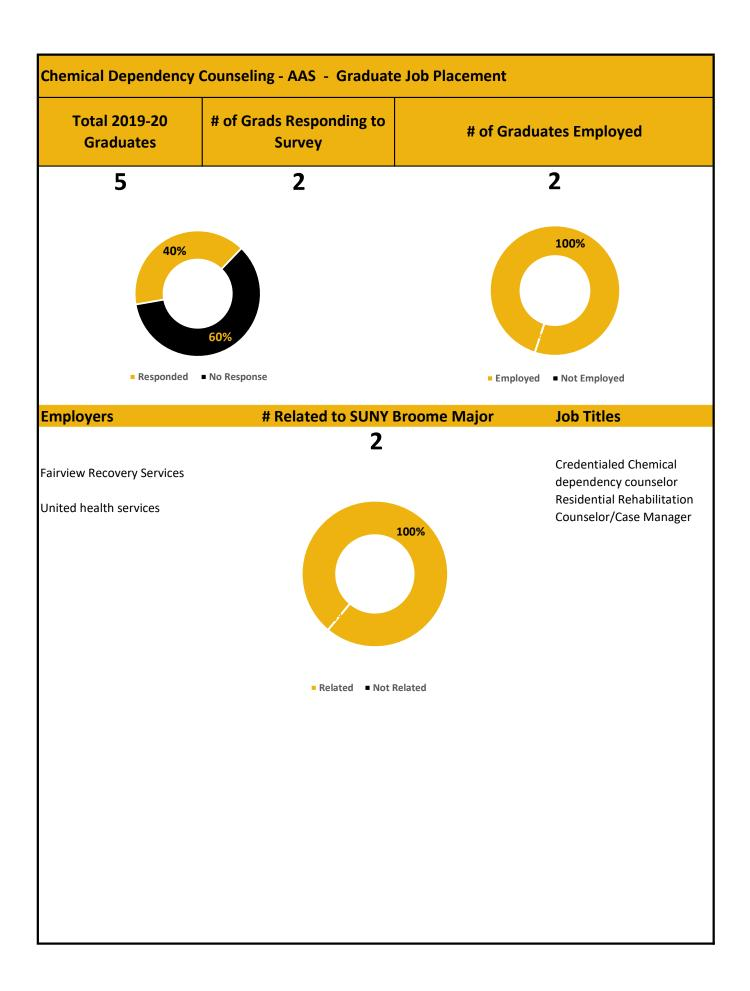
Majors in Liberal Arts Division

Chemical Dependency Counseling - AAS
Chemical Dependency Counseling - CERT
Communications and Media Arts - AS
Early Childhood - AAS
Early Childhood - CERT
Human Services - AS
Individual Studies - AAS
Individual Studies - AS
Liberal Arts and Sci Gen Stud - AS
Liberal Arts and Sciences - AA
Music - AS

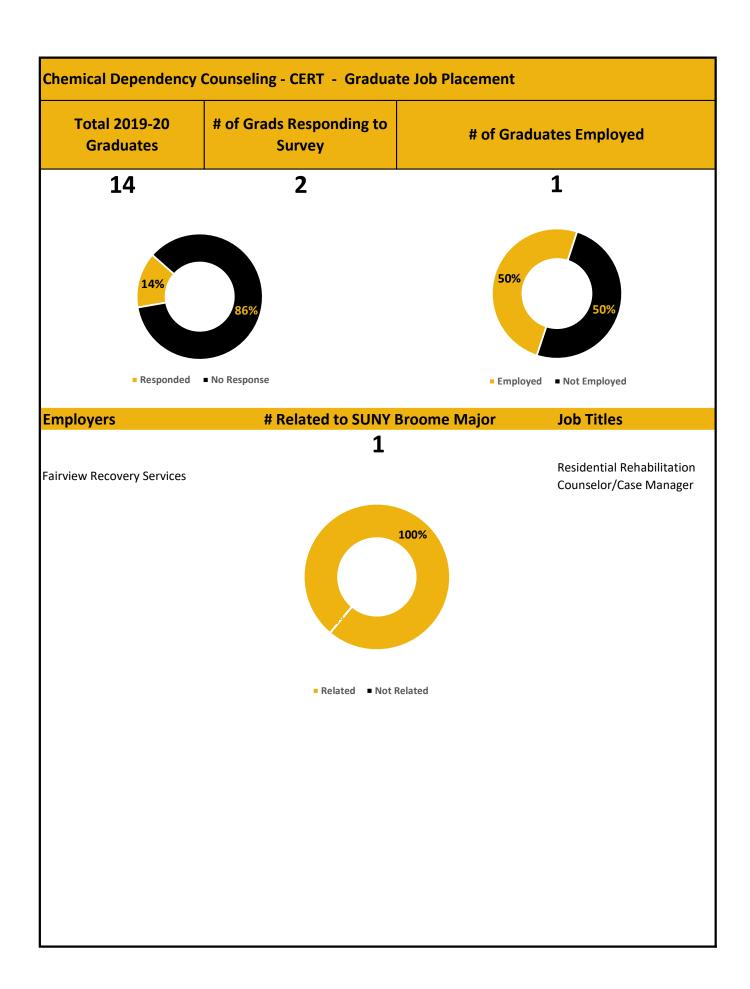
Sport Studies - AS

Visual Communication Arts - AS


emical Dependency Counseling - AAS - Graduate Transfers			Total 2019-20 Graduates	
of Grad Transfers	# of Grads No Transfer	Transfer Schools	5	
3	2	KEUKA COLLEGE SUNY BINGHAMTON		
60%	40%			
# of Grad Transfers	# of Grads No Transfer			



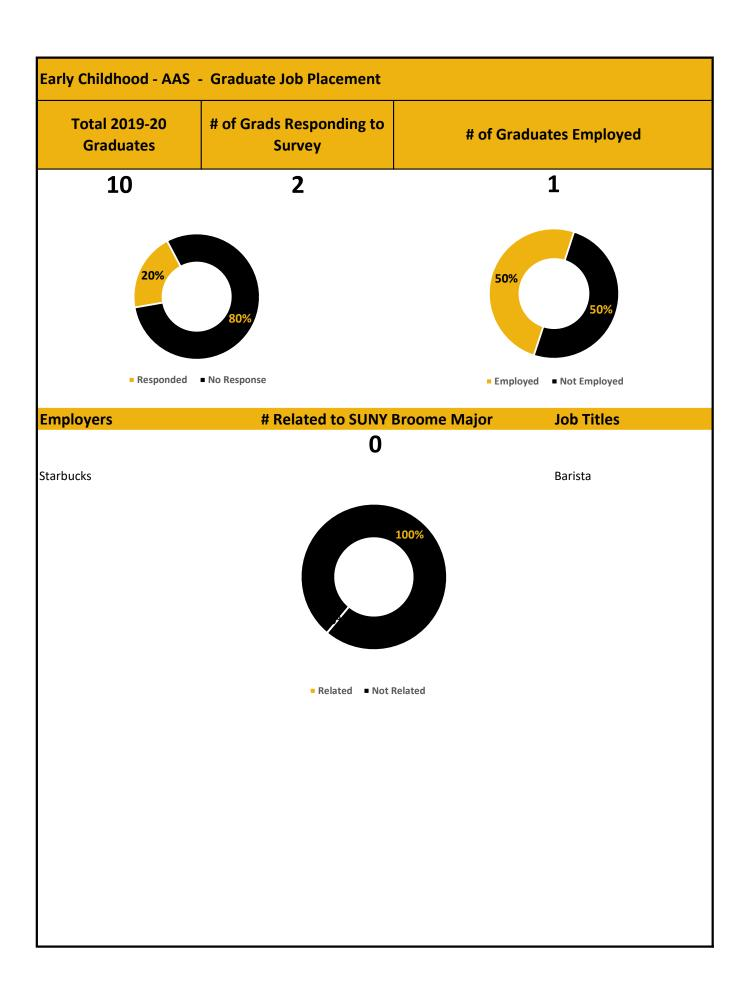
hemical Dependency Counseling - CERT - Graduate Transfers			Total 2019-20 Graduates	
of Grad Transfers	# of Grads No Transfer	Transfer Schools	14	
3	11	KEUKA COLLEGE SUNY EMPIRE STATE COLLEGE		
21%				
■ # of Grad Transfers ■	# of Grads No Transfer			




ommunications and Media Arts - AS - Graduate Transfers		Total 2019-20 Graduates	
of Grad Transfers	# of Grads No Transfer	Transfer Schools	23
10	13	CUNY BERNARD M. BARUCH OF MANHATTAN COLLEGE SUNY BINGHAMTON SUNY COLLEGE PLATTSBURGH SUNY OSWEGO SUNY PURCHASE COLLEGE TEXAS CHRISTIAN UNIVERSITY THE STATE UNIVERSITY OF NE	1
# of Grad Transfers •	# of Grads No Transfer		



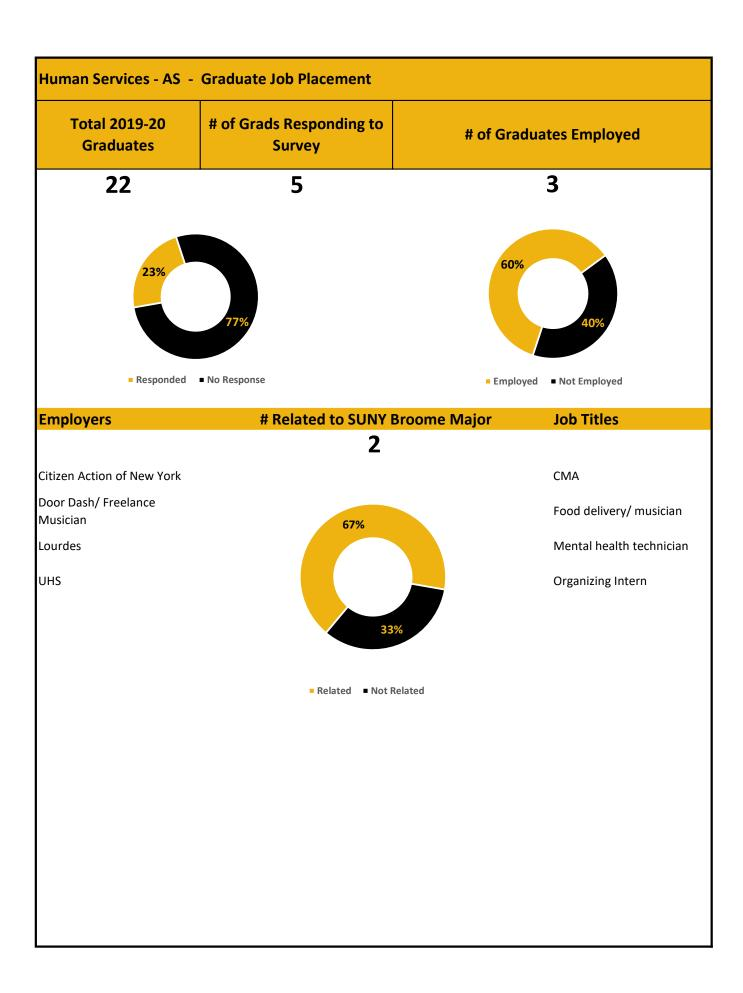
Early Childhood - AAS - Graduate Transfers			Total 2019-20 Graduates
of Grad Transfers	# of Grads No Transfer	Transfer Schools	10
2	80%	SUNY BINGHAMTON SUNY COLLEGE - CORTLAND	
20%			
■ # of Grad Transfers ■	# of Grads No Transfer		



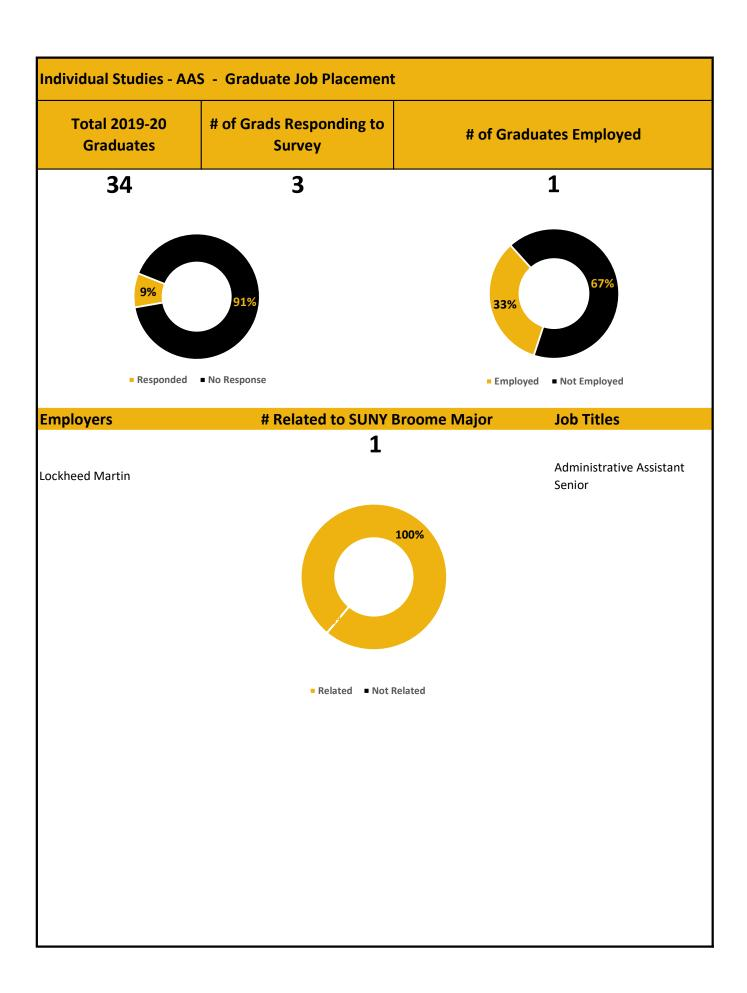
arly Childhood - CERT - Graduate Transfers		Total 2019-20 Graduates	
of Grad Transfers	# of Grads No Transfer	Transfer Schools	11
1	10	SUNY BINGHAMTON	
9	01%		
9%			
■ # of Grad Transfers ■	# of Grads No Transfer		



luman Services - AS - Graduate Transfers			Total 2019-20 Graduates 22
of Grad Transfers	# of Grads No Transfer	Transfer Schools	22
9	13	CUNY LEHMAN COLLEGE EXCELSIOR COLLEGE SUNY BINGHAMTON SUNY COLLEGE ONEONTA SUNY OSWEGO	
■ # of Grad Transfers ■	# of Grads No Transfer		




34



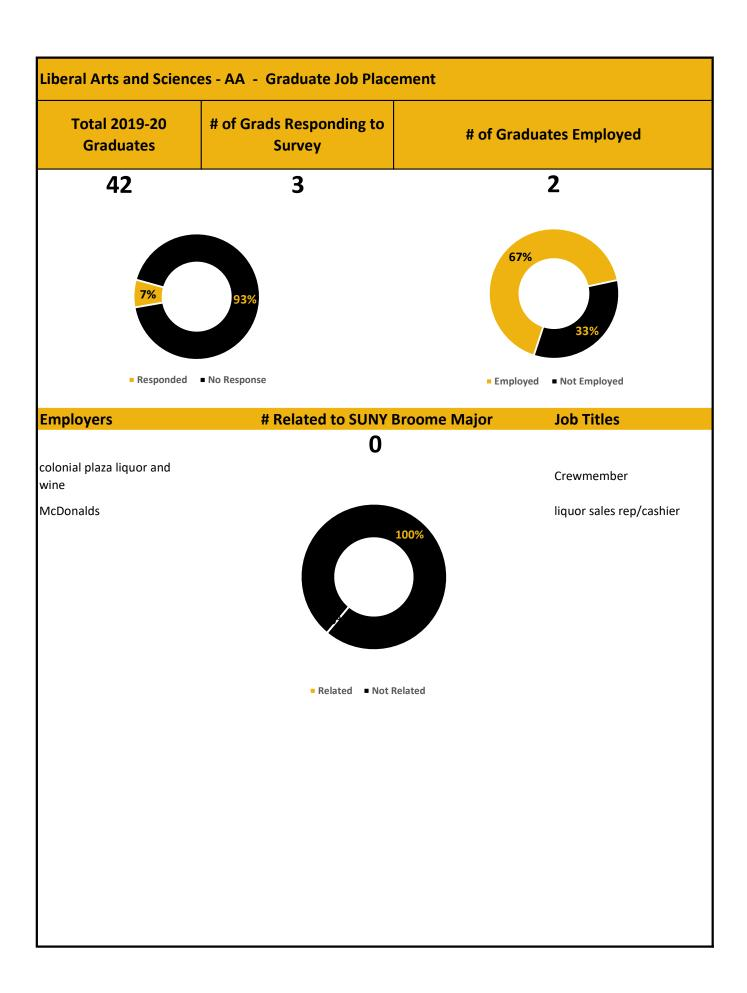
ndividual Studies - AS - Graduate Transfers			Total 2019-20 Graduates
of Grad Transfers	# of Grads No Transfer	Transfer Schools	181
48% # of Grad Transfers	# of Grads No Transfer	COLORADO TECHNICAL UNIV CUNY LEHMAN COLLEGE EXCELSIOR COLLEGE GEORGETOWN UNIVERSITY HARTWICK COLLEGE KEUKA COLLEGE LE MOYNE COLLEGE NIAGARA UNIVERSITY NORTHEASTERN UNIVERSITY SUNY BINGHAMTON SUNY COBLESKILL SUNY COLLEGE OF TECHNOLO SUNY COLLEGE ONEONTA SUNY EMPIRE STATE COLLEG SUNY FASHION INSTITUTE OF SUNY MORRISVILLE SUNY OSWEGO SUNY POLYTECHNIC INSTITUT SUNY STONY BROOK UNIVER SUNY UNIVERSITY AT ALBANY SUNY UNIVERSITY AT BUFFAL UNIVERSITY OF KENTUCKY UNIVERSITY OF NORTH CARC UNIVERSITY OF PHOENIX WILMINGTON UNIVERSITY	DGY AT CANTON E TECHNOLOGY TE SITY C O VEGAS

Total 2019-20 Graduates	# of Grads Responding to Survey	# of Gradua	tes Employed
181	19		7
10%	90% No Response	37%	63%
Employers	# Related to SUNY Brook	Employed	■ Not Employed Job Titles
	2		
California Grill			Assistant teacher
xpress Factory Outlet			community support
ood Shepherd Villages			Dishwasher/Host
gnore 13 Vector Design tudio	29%	1%	Owner
ublic Safety			Public Safety Desk Worke
acker			Sales Associate
Whitney Point Preschool and Paycare	■ Related ■ Not Related		Waiter

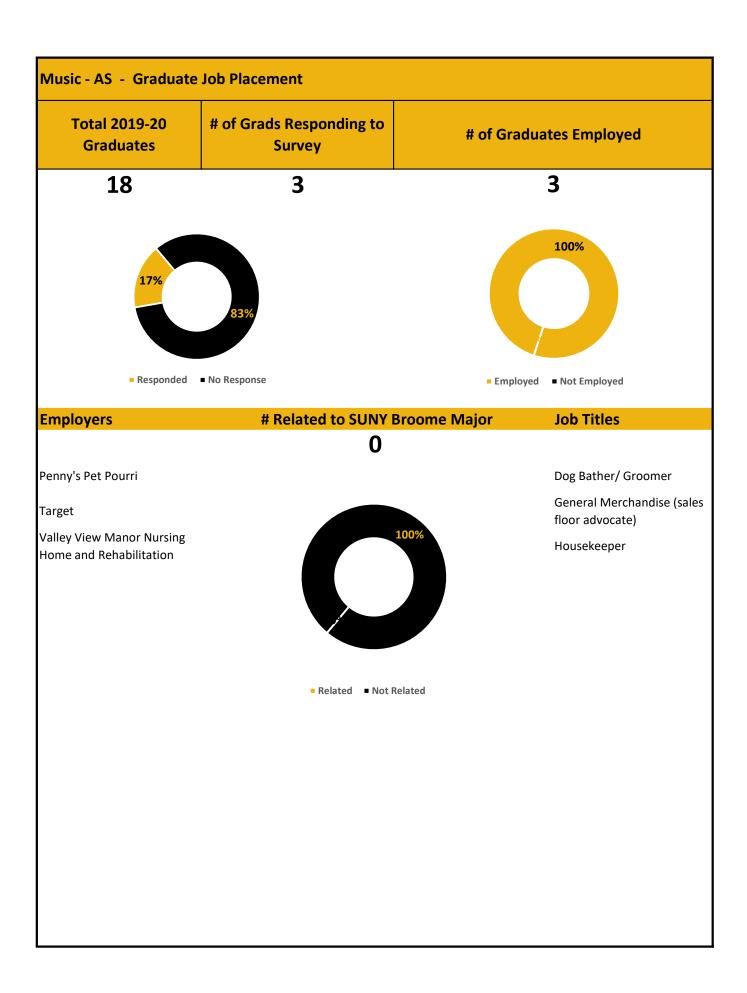
iberal Arts and Sci Gen Stud - AS - Graduate Transfers			Total 2019-2 Graduates
of Grad Transfers	# of Grads No Transfer	Transfer Schools	28
14	14	MANSFIELD UNIVERSITY STATE UNIVERSITY OF NEW Y SUNY BINGHAMTON SUNY COLLEGE - CORTLAND SUNY COLLEGE ONEONTA SUNY OSWEGO UNIVERSITY OF NORTH CARO WILLIAM PEACE UNIVERSITY	
# of Grad Transfers •	# of Grads No Transfer		




beral Arts and Sciences - AA - Graduate Transfers			Total 2019-20 Graduates
of Grad Transfers	# of Grads No Transfer	Transfer Schools	42
19	23	ALFRED UNIVERSITY GROVE CITY COLLEGE ITHACA COLLEGE SUNY BINGHAMTON SUNY COLLEGE - CORTLAND SUNY COLLEGE ONEONTA SUNY EMPIRE STATE COLLEGE SUNY OSWEGO SUNY UNIVERSITY AT ALBANY	
# of Grad Transfers •	# of Grads No Transfer		



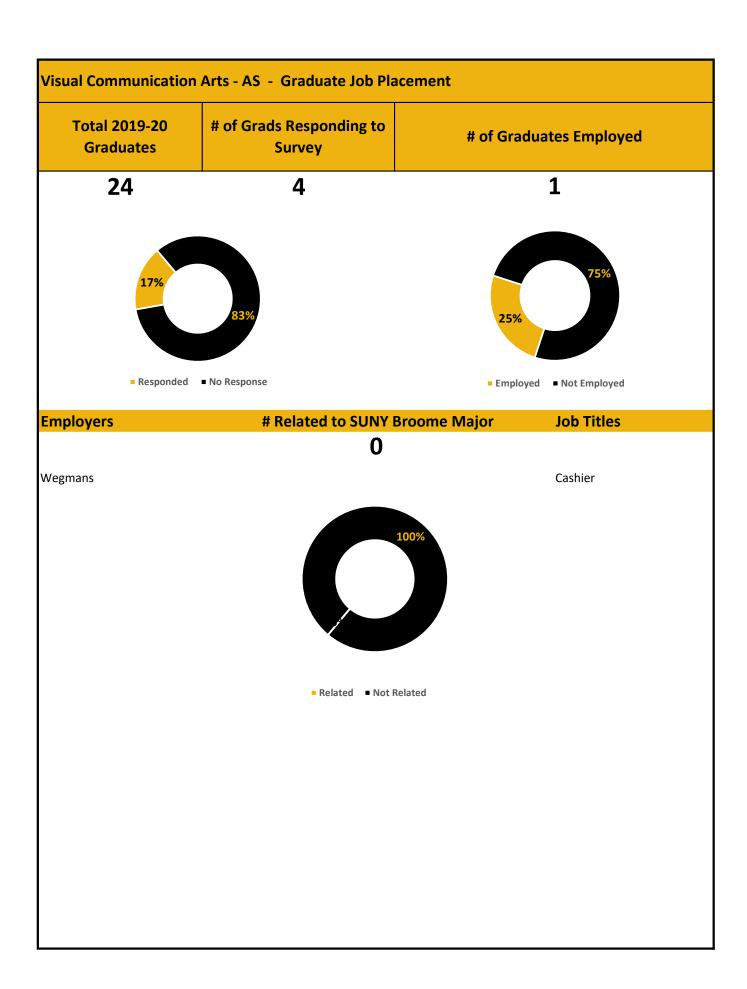
lusic - AS - Graduate Transfers			Total 2019-2 Graduates	
of Grad Transfers	# of Grads No Transfer	Transfer Schools	18	
39% # of Grad Transfers	11 61% # of Grads No Transfer	STATE UNIVERSITY OF NEW YOUNG SUNY BINGHAMTON SUNY COLLEGE ONEONTA SUNY ONONDAGA COMMUN SUNY OSWEGO THE STATE UNIVERSITY OF NEW YORK COLLEGE @ BUFFALO		



port Studies - AS - Graduate Transfers			Total 2019-20 Graduates
of Grad Transfers	# of Grads No Transfer	Transfer Schools	5
4	1	SUNY COLLEGE - CORTLAND SUNY ERIE COMMUNITY COL	LEGE
80% # of Grad Transfers	20% # of Grads No Transfer		



sual Communication Arts - AS - Graduate Transfers			Total 2019-20 Graduates
of Grad Transfers	# of Grads No Transfer	Transfer Schools	24
37%	15 63%	PENNSYLVANIA STATE UNIVE SUNY BINGHAMTON SUNY COLLEGE ONEONTA SUNY FASHION INSTITUTE OF SUNY OSWEGO	
# of Grad Transfers •	# of Grads No Transfer		



Science, Technologies, Engineering, & Math Division

Total number of graduates	120	
Total number of graduates responding	21	17.5% of total grads
Number transferred	53	44.2% of total grads
Number employed	15	71.4% of respondents
Number related to major	10	66.7% of employed
Survey not returned	99	

Majors in Science, Technologies, Engineering, & Math Division

Civil Engineering Technology - AAS Computer Information Systems - AAS

Computer Science - AS

Computer Security and Forensic - AAS

Computer Technology - AAS

Electrical Engineering Tech - AAS

Engineering Science - AS

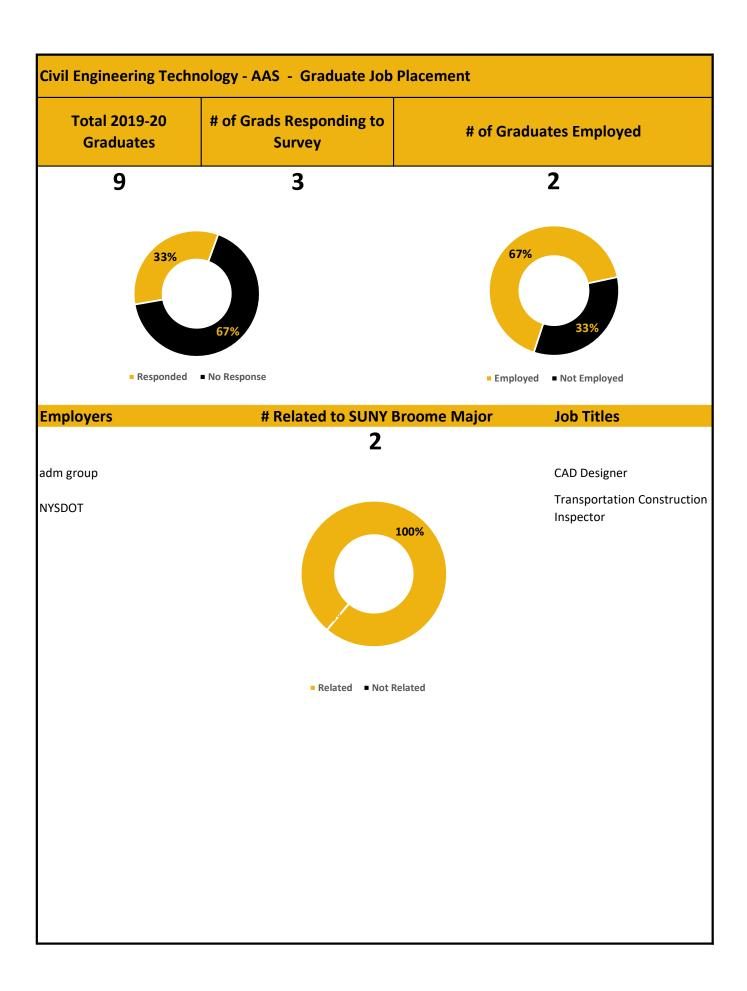
Environmental Science - AS

Liberal Arts Sciences: Science - AS Manufacturing Technology - AAS

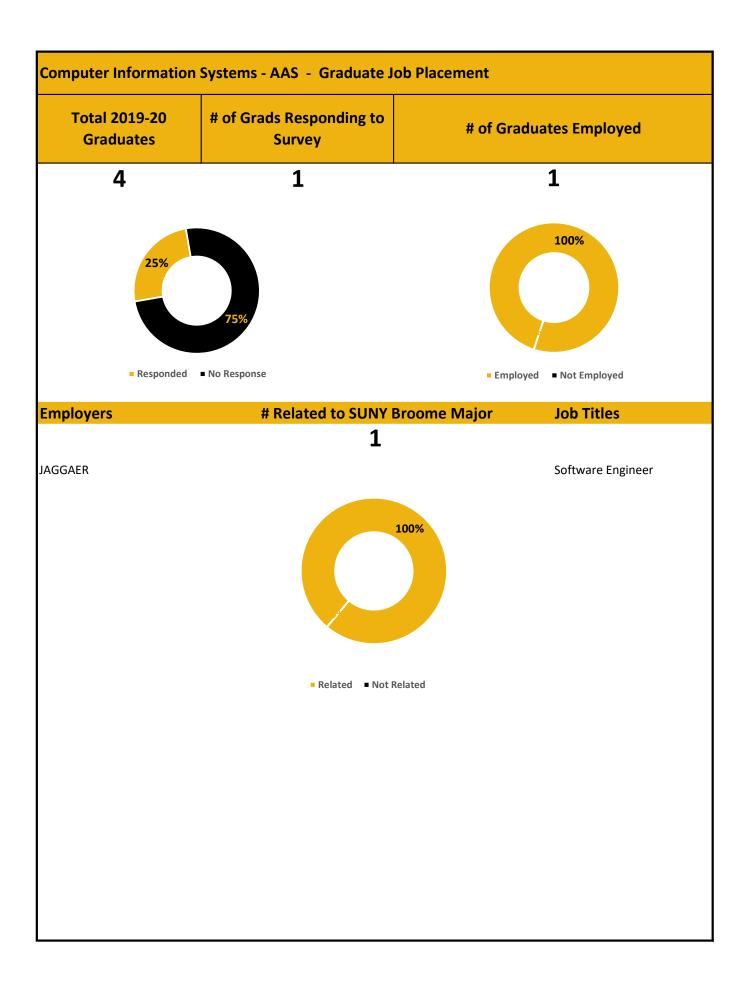
Mathematics - AS

Mechanical Engineering Tech - AAS


ivil Engineering Technology - AAS - Graduate Transfers			Total 2019-20 Graduates
of Grad Transfers	# of Grads No Transfer	Transfer Schools	9
3	6	ROCHESTER INSTITUTE OF TE SUNY POLYTECHNIC INSTITUT UNIVERSITY OF WYOMING	
# of Grad Transfers #	# Of Graus No Transfer		



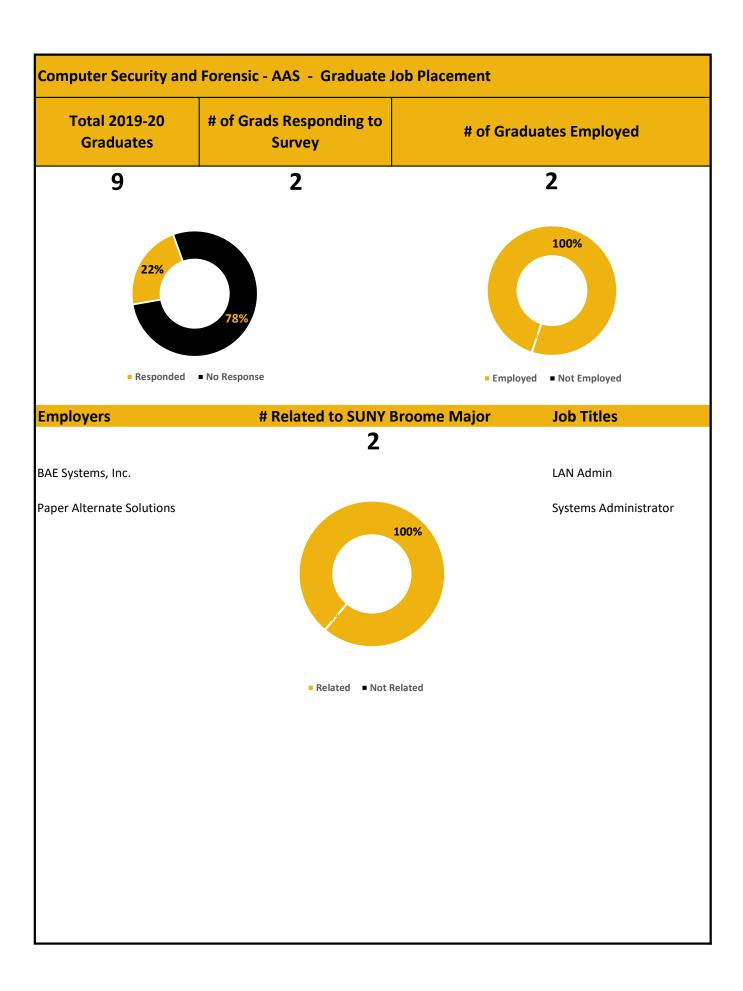
omputer Information Systems - AAS - Graduate Transfers		ransfers	Total 2019-20 Graduates
of Grad Transfers	# of Grads No Transfer	Transfer Schools	4
0	4		
# of Grad Transfers	# of Grads No Transfer		




Computer Science - AS - Graduate Transfers			Total 2019-20 Graduates
of Grad Transfers	# of Grads No Transfer	Transfer Schools	10
6	40%	ROCHESTER INSTITUTE OF TE SUNY BINGHAMTON SUNY COLLEGE ONEONTA SUNY UNIVERSITY AT BUFFAL	
■ # of Grad Transfers ■	# of Grads No Transfer		



omputer Security and Forensic - AAS - Graduate Transfers			Total 2019-20 Graduates	
of Grad Transfers	# of Grads No Transfer	Transfer Schools	9	
0	9			
# of Grad Transfers				



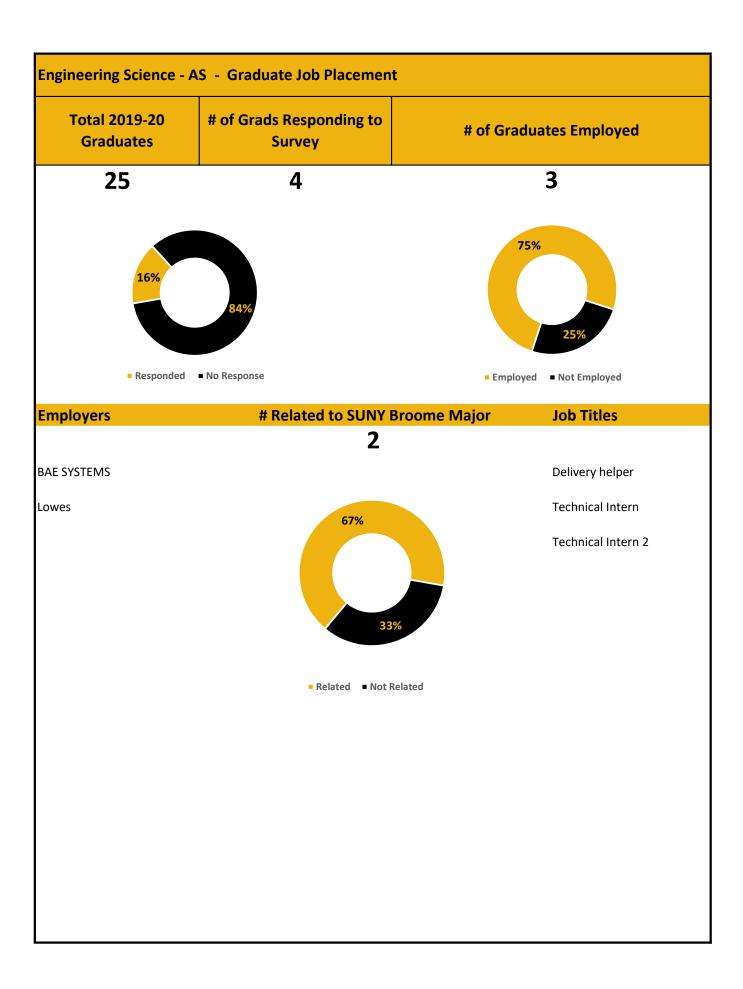
mputer Technology -	AAS - Graduate Transfers		Total 2019-20 Graduates
of Grad Transfers	# of Grads No Transfer	Transfer Schools	9
44%	5	SUNY COBLESKILL SUNY COLLEGE ONEONTA SUNY UNIVERSITY AT BUFFAL	O
■ # of Grad Transfers ■	# of Grads No Transfer		



ctrical Engineering T	ech - AAS - Graduate Tran	sfers	Total 2019-20 Graduates
of Grad Transfers	# of Grads No Transfer	Transfer Schools	9
3	6	EXCELSIOR COLLEGE SUNY BINGHAMTON WESTERN GOVERNORS UNIV	ERSITY
# of Grad Transfers	# of Grads No Transfer		

Electrical Engineering	Гесh - AAS - Graduate Job Pl	lacement
Total 2019-20 Graduates	# of Grads Responding to Survey	# of Graduates Employed
9	0	0
	100%	
	■ No Response	
Employers	# Related to SUNY I O	Broome Major Job Titles

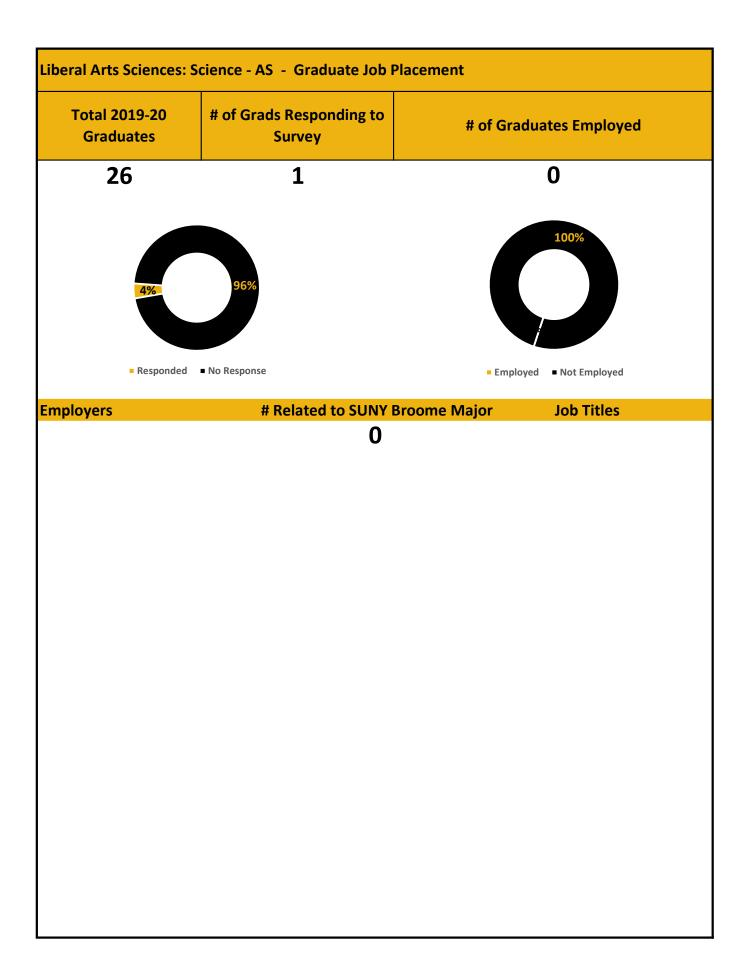
gineering Science - A	S - Graduate Transfers		Total 2019-20 Graduates
of Grad Transfers	# of Grads No Transfer	Transfer Schools	25
72%	28%	ROCHESTER INSTITUTE OF TE STATE UNIVERSITY OF NEW Y SUNY BINGHAMTON SUNY POLYTECHNIC INSTITUTE SUNY UNIVERSITY AT BUFFAL UNIVERSITY OF MARYLAND GLOBAL CAMPUS	ORK NEW PALTZ
■ # of Grad Transfers ■	# of Grads No Transfer		




vironmental Science	- AS - Graduate Transfers	ı	Total 2019-20 Graduates
of Grad Transfers	# of Grads No Transfer	Transfer Schools	6
67%	33%	CORNELL UNIVERSITY KUTZTOWN UNIVERSITY STATE UNIVERSITY OF NEW Y SUNY COLLEGE ONEONTA	ORK NEW PALTZ
■ # of Grad Transfers ■	# of Grads No Transfer		

otal 2019-20 Graduates	# of Grads Responding to Survey	# of Graduates Employed
6	0	0
	100%	
Responded	■ No Response	
oyers	# Related to SUNY Br	oome Major Job Titles
	O	

eral Arts Sciences: S	cience - AS - Graduate Tra	nsfers	Total 2019-20 Graduates
of Grad Transfers	# of Grads No Transfer	Transfer Schools	26
13	13	CORNELL UNIVERSITY SUNY BINGHAMTON SUNY COLLEGE - CORTLAND SUNY COLLEGE PLATTSBURGH SUNY EMPIRE STATE COLLEGE SUNY UNIVERSITY AT ALBANY SUNY UNIVERSITY AT BUFFAL UNIVERSITY OF ALABAMA UNIVERSITY OF WEST ALABAM	0
# of Grad Transfers #	# of Grads No Transfer		



nufacturing Technol	ogy - AAS - Graduate Trans	ifers	Total 2019-20 Graduates
of Grad Transfers	# of Grads No Transfer	Transfer Schools	6
0	6		
100	%		
# of Grad Transfers #	# of Grads No Transfer		



athematics - AS - Gr	aduate Transfers		Total 2019-20 Graduates
of Grad Transfers	# of Grads No Transfer	Transfer Schools	2
1	1	SUNY COLLEGE ONEONTA	
50%	50%		
# of Grad Transfers •	# of Grads No Transfer		

2 0 0 **Responded No Response **Related to SUNY Broome Major Job Titles 0	Graduates	# of Grads Responding to Survey	# of Graduates Employed
Responded No Response # Related to SUNY Broome Major Job Titles	2	0	0
ers # Related to SUNY Broome Major Job Titles		100%	
·	Responded	■ No Response	
0	/ers		ome Major Job Titles
		0	

chanical Engineering	g Tech - AAS - Graduate Tra	ansfers	Total 2019-20 Graduates
of Grad Transfers	# of Grads No Transfer	Transfer Schools	5
1	4	SUNY BINGHAMTON	
	80%		
20%			
# of Grad Transfers •	# of Grads No Transfer		

otal 2019-20 Graduates	# of Grads Responding to Survey	# of Graduates Employed
5	0	0
	100%	
Responded	■ No Response	
yers	# Related to SUNY Broo	me Major Job Titles
	U	